

The Genuine. The Original.





Traditional Wood Collection

Flush panel wood garage doors with modern simplicity


Traditional Wood Collection

The Genuine. The Original.



Flush panel wood garage doors with modern simplicity

The smoothness of the flush panel design to suit a variety of home styles from traditional to modern



SELECT A PANEL DESIGN

| | 440 Series | 442/445 Series | 444 Series |
|----------------------|---------------------------|---|---|
| Exterior wood/finish | Primed smooth hardboard | Primed rough-sawn cedar hardboard | Smooth plywood; priming option available |
| Interior | Smooth hardboard | 442 – smooth hardboard 445 – rough-sawn cedar hardboard | Smooth plywood |
| Insulation | 4.75 R-Value, polystyrene | 4.75 R-Value, polystyrene | 4.75 R-Value, polystyrene |

All series panels have a total thickness of 1-3/8"



440 Series Smooth hardboard, custom paint finish




442/445 Series Rough sawn cedar hardboard, custom paint finish




444 Series Smooth plywood, custom stain finish

Panel designs

1 car design



2 car design



SELECT A WINDOW STYLE



Cathedral*



Stockton





Framed Sunray*

Flat Sunray

Windows shown for 1 car panel designs.

Not all window will fit all door sizes. Factory will advise if there is a problem with fitting.

* Molded designs with plastic inserts may not fit all panel sizes. Consult your distributor for availability.

SELECT GLASS



Clear glass comes standard with this product. Additional glass options are available, including 1/8" tempered and 1/8" double strength (DSB). Contact your local Overhead Door Distributor for more details.

SELECT YOUR OPENER

Be sure to ask about our complete line of garage door openers. Your Overhead Door Distributor will help you choose the opener that best suits your specifications and preferences.





Transform your home with the DoorView[™] visualization tool.

Try our on-line interactive software tool that lets you visualize what your home would look like with a garage door from Overhead Door. Contact your local Overhead Door Distributor for more information and to receive a quote.

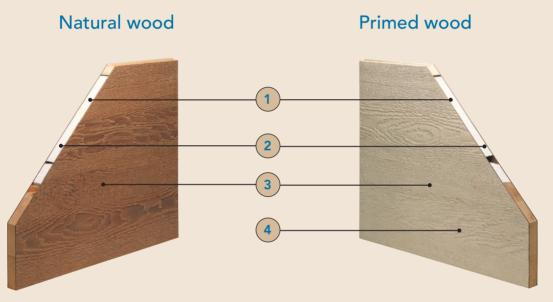








Built better from the inside out



- 1 Section thickness is 1-3/8" on all models
- 2 Polystyrene insulated core provides a 4.75 R-Value (available on select models)
- 3 External panels are pressure-bonded to framework with high-strength, waterproof adhesive
- 4 Primed painted finish available option on all models

Rust resistant track and hardware are constructed of hot-dipped galvanized steel.

Backed by one year limited warranty.

The Genuine. The Original.

Since 1921, Overhead Door Corporation has not only raised the standards of excellence for the industry – we've created them. Overhead Door created the original overhead door in 1921 and the first garage door opener in 1926.

Today, over 400 Overhead Door Distributors are still leading the way with innovative solutions and unmatched installation, service and support. So look for the Red Ribbon. It's your guarantee that you're getting the genuine, the original Overhead Door.



One Year Limited Warranty

Overhead Door garage doors are backed by a 1 year industry-leading limited warranty.*

* Warranties vary by model series and are available upon request. See full text of warranty for details.

The Genuine. The Original.



Overhead Door Corporation 2501 S. State Hwy., 121 Bus., Suite 200, Lewisville, Texas 75067 1-800-929-DOOR • www.OverheadDoor.com

©2012 Overhead Door Corporation. The Ribbon Logo is a registered trademark of Overhead Door Corporation. All other trademarks are the property of their rightful owners. Consistent with our policy of continuing product improvement, we reserve the right to change product specifications without notice or obligation. R900-965



SOLD AND DISTRIBUTED BY: